iC-SM5L LINEAR AMR SENSOR (5 mm)





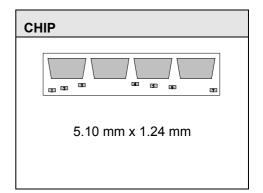
Rev A3, Page 1/5

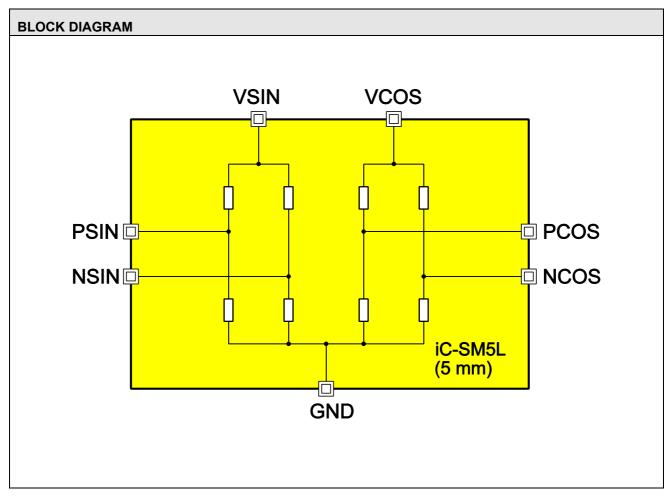
FEATURES

- Magneto resistive position sensor based on the AMR effect
- Strong field sensor for 5 mm N/S pole pitch
- ♦ High interpolation due to a sine signal with few harmonics
- ♦ Low saturation field strength
- ♦ High amplitude consistency with changes in distance
- ♦ Resistant to strong magnetic fields
- ♦ Not sensitive to external homogenous magnetic fields

APPLICATIONS

- Linear position sensing
- Length measuring systems





Copyright © 2006, iC-Haus www.ichaus.com

iC-SM5L LINEAR AMR SENSOR (5 mm)





Rev A3, Page 2/5

DESCRIPTION

iC-SM5L is a linear position sensor which operates on the AMR effect (anisotropic magneto resistance) and has been designed to work with magnetic scales which have a N/S pole pitch of 5 mm.

When the sensor is moved along a magnetic scale with a N/S pole pitch of 5 mm the two Wheatstone bridges generate differential sinusoidal output voltages (PSIN - NSIN) and (PCOS - NCOS) phase-shifted at 90°. One sine/cosine cycle averaged using a pair of N/S poles is thus produced for a pole width. The absolute magnetic field strength must be large enough for the sensor to go into saturation and for the magnetization of iC-SM5L's resistor stripes to assume the direction of the outer magnetic fields.

The amplitudes of the differential output voltages are largely independent of the magnetic field strength and thus not sensitive to changes in distance.

iC-SM5L is resistant to strong magnetic fields and not sensitive to external homogenous magnetic fields.

CHIP LAYOUT 4 3 5 6 2 _1_ 7 **PAD FUNCTIONS** Nr. Name **Function VCOS** Supply Voltage Cosine Bridge 1 2 **NCOS** Output Cosine -3 NSIN Output Sine -4 GND Ground 5 **VSIN** Supply Voltage Sine Bridge 6 **PSIN** Output Sine + **PCOS** Output Cosine +

iC-SM5L LINEAR AMR SENSOR (5 mm)





Rev A3, Page 3/5

ABSOLUTE MAXIMUM RATINGS

Values beyond which damage may occur; device operation is not guaranteed.

Item	Symbol	Parameter	Conditions	Fig.			Unit
					Min.	Max.	
G001	VB	Voltage at VSIN, VCOS			-10	10	V
G002	V()	Voltage at PSIN, NSIN, PCOS, NCOS			-10	10	V
G003	I(VB)	Current in VSIN, VCOS			-10	10	mA
G004	I()	Current in PSIN, NSIN, PCOS, NCOS			-10	10	mA
TG1	Tj	Operating Junction Temperature			-40	125	°C
TG2	Ts	Storage Temperature Range			-40	125	°C

THERMAL DATA

Operating Conditions: VSIN = 5 V \pm 10 %, VCOS = 5V \pm 10 %

Item	Symbol	Parameter	Conditions	Fig.			-	Unit
					Min.	Тур.	Max.	
T1	Та	Operating Ambient Temperature Range			-40		85	°C
		(extended range on request)						

iC-SM5L LINEAR AMR SENSOR (5 mm)





Rev A3, Page 4/5

ELECTRICAL CHARACTERISTICS

Operating Conditions:

VSIN = 5 V ± 10 %, VCOS = 5V ± 10 %, Tj = -40 ... 85 °C, |Hext| > 25 kA/m at the bottom edge of the sensor, unless otherwise noted

Item	Symbol	Parameter	Conditions	Tj	Fig.		_		Unit
				°C		Min.	Тур.	Max.	
Total Device									
001	VB	Permissible Supply Voltages VSIN, VCOS	VB = VSIN = VCOS			-10		10	٧
002	I(VB)	Supply Current in VSIN, VCOS	PSIN, NSIN, PCOS, NCOS open VSIN connected to VCOS			5		10	mA
003	R()	Sensor resistance (sine and cosine bridge)	VSIN connected to VCOS	25		1	1.5	2	kΩ
004	TC(R)	Bridge Resistance Temperature Drift				0.29	0.33	0.37	%/K
005	Vpk	Amplitude of Differential Output Voltages			1	8		20	mV/V
006	TC(Va)	Amplitude Temperature Drift				-0.37	-0,33	-0.29	%/K
007	Vos	Offset Voltage	Hext = 0 kA/m at the bottom edge of the sensor		1	-3		3	mV/V
800	TC(Vos)	Offset Voltage Temperature Drift				-3		3	μV/VK
009	Vrel	Relative Change in Amplitude	distance bottom edge of the sensor to the magnetic scale: 0 2.5 mm			-5		5	%
010	AAabs	Absolute Angle Accuracy	without offset voltage, distance bottom edge of the sensor to the magnetic scale: 1 mm		1	-1		1	DEG

APPLICATIONS INFORMATION

iC-SM5L is placed vertically above a magnetic scale with an equal distribution of pairs of N/S poles.

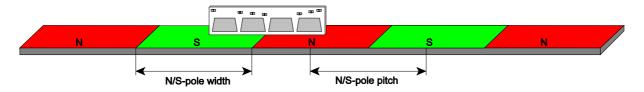


Figure 1: Placement of the iC-SM5L to a magnetic scale

ORDERING INFORMATION

This specification is for a newly developed product. iC-Haus therefore reserves the right to change or update, without notice, any information contained herein, design and specification; and to discontinue or limit production or distribution of any product versions. Please contact iC-Haus to ascertain the current data. Copying - even as an excerpt - is only permitted with iC-Haus approval in writing and precise reference to source.

iC-Haus does not warrant the accuracy, completeness or timeliness of the specification on this site and does not assume liability for any errors or omissions in the materials. The data specified is intended solely for the purpose of product description. No representations or warranties, either express or implied, of merchantability, fitness for a particular purpose or of any other nature are made hereunder with respect to information/specification or the products to which information refers and no guarantee with respect to compliance to the intended use is given. In particular, this also applies to the stated possible applications or areas of applications of the product.

iC-Haus conveys no patent, copyright, mask work right or other trade mark right to this product. iC-Haus assumes no liability for any patent and/or other trade mark rights of a third party resulting from processing or handling of the product and/or any other use of the product.

iC-SM5L LINEAR AMR SENSOR (5 mm)





Rev A3, Page 5/5

Туре	Package	Order designation
iC-SM5L		iC-SM5L CHIP

For information about prices, terms of delivery, options for other case types, etc., please contact:

iC-Haus GmbH Tel +49-6135-9292-0 Am Kuemmerling 18 Fax +49-6135-9292-192 D-55294 Bodenheim http://www.ichaus.com GERMANY